

<u>Ledger wise Discount on Stock Group – 1.0</u>



Alpha Automation Pvt. Ltd.

Head Office

104-The Grand Apurva, Nr. Hotel Fortune Palace,

Nr. Digjam Circle, Airport Road - JAMNAGAR -Gujarat (India)

Phone No.: +91-288-2713956/57/58, 9023726215/16, 9099908115, 9825036442

Email : mail@aaplautomation.com

Branch Office

Rajkot: 807-Dhanrajni Complex, Nr. Hotel Imperial Palace, Dr.

Yagnik Road, RAJKOT (Gujarat).

Gandhidham: 92-GMA Building, 2nd Floor, Plot No. -297, Sector-12B.

GANDHIDHAM (Gujarat)

© 2020 Alpha Automation Pvt. Ltd. All rights reserved.
Tally, Tally 9, Tally9, Tally.ERP, Tally.ERP 9, Shoper, Shoper 9, Shoper POS, Shoper HO, Shoper 9 POS, Shoper 9 HO, TallyDeveloper, Tally.Server 9, Tally Developer, Tally. Developer 9, Tally.NET, Tally Development Environment, TallyPrime, TallyPrimeDeveloper, TallyPrime Server, Tally Extender, Tally Integrator, Tally Integrated Network, Tally Service Partner, TallyAcademy & Power of Simplicity are either registered trademarks or trademarks of Tally Solutions Pvt. Ltd. in India and/or other countries. All other trademarks are properties of their respective owners.
Version: Alpha Automation Pvt. Ltd. / Ledger wise Discount on Stock Group. / 1.0 / Nov-2020
Ledger wise Discount on Stock Group. Page 2

<u>Ledger Wise discount on Stock Group – 1.0</u>

Introduction

This Add-on facilitates user to define Stock Group wise Sales Discount in Ledger Master & also define Sales Discount in Stock Group Master. While Making the Sales Invoice, if Item Sales Discount is defined in Ledger Master then it will be automatically pick-up from Ledger Master, otherwise it will be picked up from Stock Group Master.

Benefits

<<List down benefits from this add-on for the user as bullet points>>

What's New?

· Compatible with Tally Prime

Important!

Take back up of your company data before activating the Add-on.

Once you try/purchase an Add-on, follow the steps below to configure the Add-on and use it.

Installation

- 1. Copy the TCP file in TallyPrime Folder.
- 2. Gateway of Tally → F1 (Help) → TDL & Add-on → F4 (Manage Local TDL) → Select Yes in Load TDL on Startup and give the file name of TCP File. After pressing the Enter Key will show TDL Status which should be as Loaded.

System requirements:

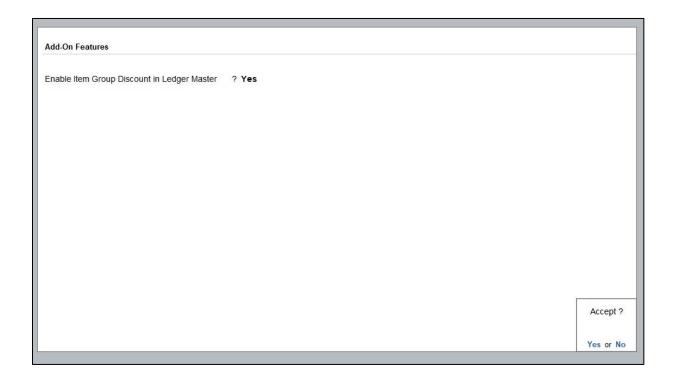
No additional hardware / software infrastructure is required for executing and operation this applications module

1. Activate the Add-on.

For TallyPrime Release 1.0

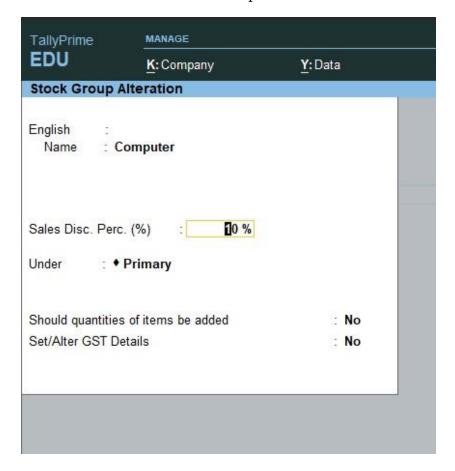
Go to Gateway of Tally → F1: Help → TDL & Add-On → F6: Add-On Features. Alternatively, you may press CTRL + ALT + T from any menu to open TDL Management report and then press F6: Add-On Features

Set "Yes" to the option options "Enable Ledger wise Discount on Stock Group?"



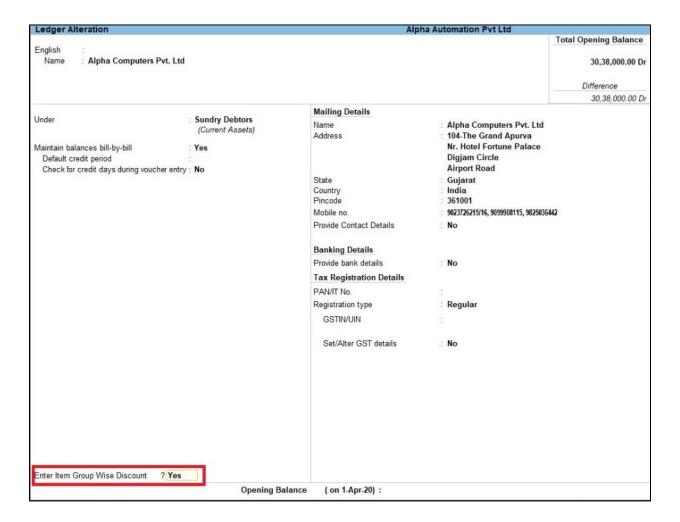
2. Gateway of Tally → Create/Alter → Stock Group

Enter Default Sales Discount in Stock Group as below.



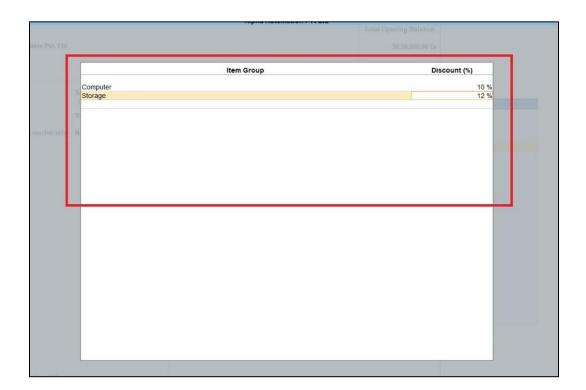
3. Gateway of Tally → Create / Alter → Ledgers

Select any Party Ledger and set Option "Yes" to "Enter Item Group wise Discount?"



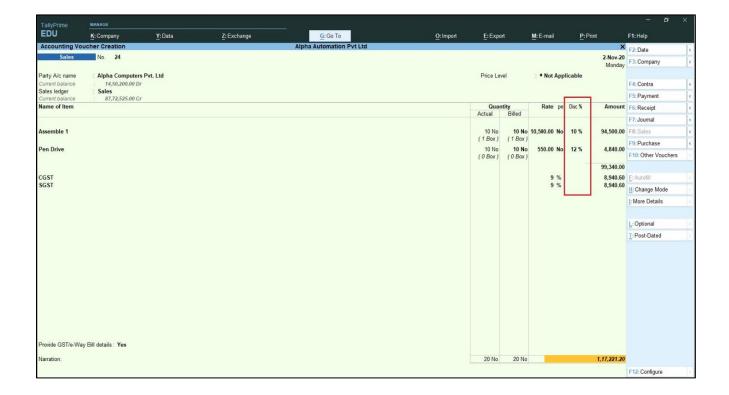
4. New form of Stock Group wise Sales Discount Entry Screen will appear as below which is associated with Particular Ledger. Enter Stock group & Sales Discount as below.

By Default, Sales Discount will come from Stock Group Master. Modify it which will be bound to Party Ledger.



5. Gateway of Tally \rightarrow Vouchers \rightarrow Sales

Enter Any Sales Bill. Item Sales Discount will come automatically from Ledger Master. If it is not define in Ledger Master then it will come automatically from Stock Group Master.



FAQ

Which version/release of TallyPrime does the add-on support?

This add-on will work only from TallyPrime Release 1.0 onwards.

How will I get support for this add-on?

For any functional support requirements please do write to us on mail@aaplautomation.com or call us at +91-288-2713956/57/58, +91-9023726215/16, 9099908115, 9825036442.

If I need some enhancements / changes to be incorporated for the add-on, whom should I contact?

Please to write to us on <u>mail@aaplautomation.com</u> with your additional requirements and we will revert to you in 24 hours.

Will new features added be available to us?

We offer one year availability of all support and new features free of cost. After one year, nominal subscription cost will be applicable to you to continue to get free support and updates.

What will happen after one year?

There is no fixed annual charge to be payable mandatory. However if any changes are required in our Add-On to make compatible with New Release of TallyPrime then the modification Charges will be applied.

I am using a multi-site. Can I use the same Add-on for all the sites?

No, one Add-on will work only for 1 site. You need to purchase again if you want to use the same Add-on for more sites.

TDL Management screen shows errors with the Add-on. What do I do?

Check whether the error is because of the Add-on or because of clashes between 2 TDLs (An add-on is also a TDL). In case of clashes, disable one or more TDLs and check which TDL has the error. If the Add-on has a problem, you can report it to us.

My Tally went into educational mode after installing the add-on. What do I do? Go into Gateway of Tally → Press F1 (Help) → TDL & Add-on → Press F4 and remove					
the Add-on from the list and Restart Tally.					
	, and the second				